

Avancier Methods (AM) Architect Phase

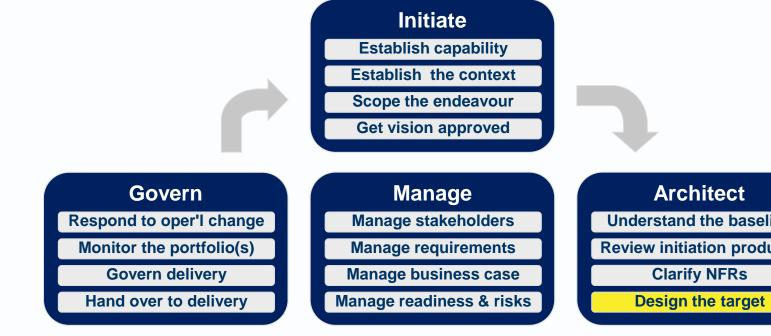
Design target

It is illegal to copy, share or show this document (or other document published at <u>http://avancier.co.uk</u>) without the written permission of the copyright holder.

Copyright Avancier Limited

Design the target (AM level 2)





Plan

Select & manage suppliers

Plot migration path

Review business case

Plan delivery

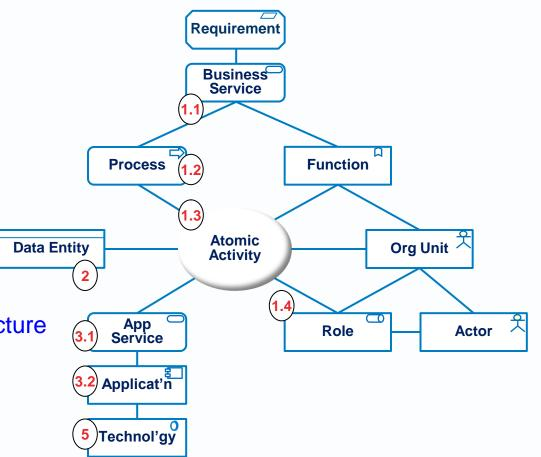
Understand the baseline Review initiation products

Copyright Avancier Limited 2017

- EA optimises and extends business activities that create and use data.
 This involves designing and planning changes to the architecture domains below.
- This describes the structural and behavioral elements of a business the services they provide **Business** and their inter-relationships. architecture EA maps business elements to business motivations (drivers, strategies, goals etc.) and to elements of other domains. This describes information systems that support & enable business activities by capturing & providing data. Data Architecture describes business data stores and data flows, the data structures they Information contain and the qualities of that data. systems **Application Architecture** describes business applications - the services they provide to business architecture activities, and their inter-relationships. EA maps data stores, data flows, data entities, applications and application services to each other and to elements of other domains Technology This describes platform technologies - the services they provide to business applications and their inter-relationships. (infrastructure) architecture EA maps technology components and platform services to elements of other domains.

Design the target (AM level 3)

- 1. Design business architecture
 - Define service view
 - Define process view
 - Define atomic activities
 - Define role view
- 2. Design data/information view
- 3. Design applications architecture
 - Define application use cases
 - Define applications view
- 4. Design to meet NFRs
- 5. Design platform technology architecture
- 6. Report the target architecture
- 7. Review the target architecture



- 1. Define the business context for data creation and use
- 2. Define data flows (I/O messages, displays, forms and reports)

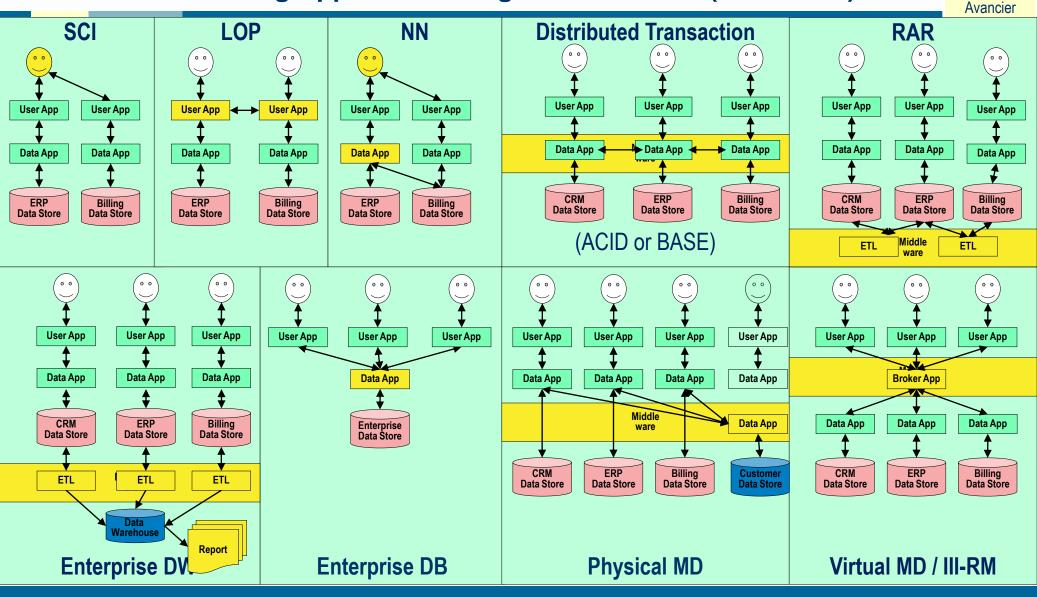
Avancier

- 3. Define data dictionary or canonical data model
- 4. Define data store(s): relational and document stores
- 5. Address data quality issues

Design target application(s) architecture (AM level 4)

Avancier

- 1. Design application uses cases (solution level)
 - 1. Identify use cases
 - 2. Draw use case diagram
 - 3. Describe use cases
 - 4. Identify automated services
- 2. Design target applications architecture (enterprise level)
 - 1. Identify data flows, data stores and applications in scope
 - 2. Select best-fitting Application Integration Pattern
 - 3. Draw application communication diagram (aka DFD)
 - 4. Draw sequence diagrams for key processes



Select best-fitting Application Integration Patterns (AM level 4)

Copyright Avancier Limited 2017

Avancier

- 1. Identify requirements and context
- 2. Establish baseline opportunities and constraints
- 3. Define platform nodes
 - Client nodes
 - Data source nodes
 - Other nodes
- 4. Map software to platform nodes
- 5. Map logical nodes to physical nodes
- 6. Define the network
- 7. Refine to handle NFRs
- 8. Define non-production environments
- 9. Govern deployment and transition into operations

Report the target architecture


- Avancier
- Present the target architecture or Solution Outline to all sponsors and stakeholders.
- The presentation may take many forms, including workshops and one-to-one discussions.
- Note feedback and do what you can to process it.



- Review the finalised target architecture or solution outline alongside whatever Business Case has been completed so far.
- It is likely you have reached a milestone in your management framework. If so, you must at get written <u>permission to proceed</u>, at least from your sponsor(s).
- Ideally, you will record the <u>approval to proceed</u> of all stakeholders. Or else as many as possible. At least the priority stakeholders with the highest power over and interest in what it is to happen next.

Design the target (AM level 2)





Plan

Select & manage suppliers

Plot migration path

Review business case

Plan delivery

Understand the baseline Review initiation products

Copyright Avancier Limited 2017